### Advancing Self-Direction in LTSS: Empowering Individuals and Mitigating the Direct Care Workforce Crisis

Webinar
July 16, 2024



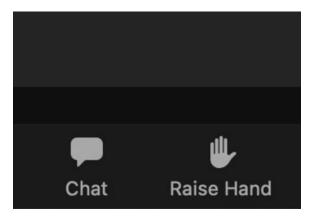






Please use the following buttons at the bottom of your screen:

- Chat box to ask questions, make comments, and share resources
- Raise hand if you have a comment during the discussion portion



Please chat your name, organization, and location now!

#### About Long-Term Quality Alliance

- LTQA is a 501(c)3 membership organization aimed at improving outcomes and quality of life for people who need long-term services and supports (LTSS), and their families.
- LTQA advances person- and family-centered, integrated LTSS through research, education, and advocacy.

#### For more information:





**LinkedIn** 

#### LTQA Members



**AARP** 

**ADvancing States** 

Aetna

AlohaCare

Altarum

AmeriHealth Caritas

American Network of Community Options and Resources

(ANCOR)

**Applied Self-Direction** 

Association of University Centers on Disabilities (AUCD)

Autistic Self Advocacy Network (ASAN)

CareSource

Catholic Health Association of the United States

Centene

Commonwealth Care Alliance

Community Catalyst

**Elevance Health** 

Humana

Independent Living Systems/Florida Community Care

The John A. Hartford Foundation

Justice in Aging

LA Care

LeadingAge

Meals on Wheels America

Molina Healthcare

National Alliance for Caregiving

National Adult Day Services Association (NADSA)

National Association of State Directors of Developmental

Disabilities Services (NASDDDS)

National Council on Independent Living (NCIL)

National PACE Association

Neighborhood Health Plan of Rhode Island

The SCAN Foundation

1199SEIU

UnitedHealthcare

**UPMC** Health Plan

USAging VNS Health

Volunteers of America National Services (VOA)

#### Our Speakers



**Molly Morris**Vice President





**Brendan Flinn**Director, LTSS





**Kris Kubnick**Senior Director, Product
Management



### **Talking Points at a Glance**

- Quick background on Applied Self-Direction
- Introduction to self-direction and key concepts
- Recent research findings on self-direction developed in partnership with AARP and Elevance Health

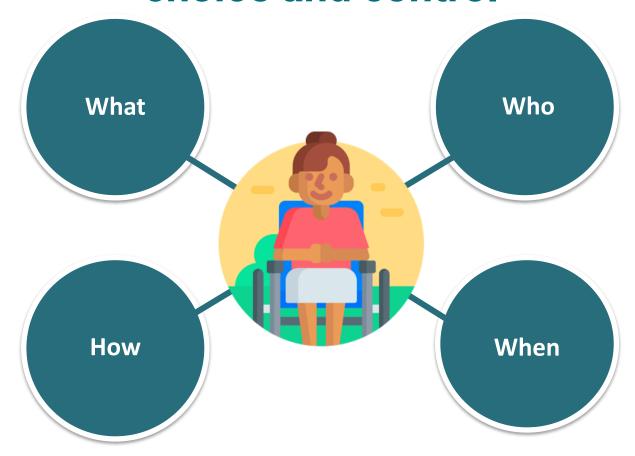


# Applied Self-Direction

- Mission-driven organization advancing self-direction across the U.S. since 2015
- A national hub providing technical assistance, training, and communitybuilding
- Stakeholders served include State Agencies, FMS providers, MCOs, Participant & Advocacy Groups, Support Brokers, and more

### What is Self-Direction?

# Participant has choice and control



### **Traditional Services**

#### Workers recruited and report to agency Case managers Program and determine agency set needs & tasks services Worker Agency specifies training required by salary and agency benefits Normal work hour schedule

### **Self-Directed Services**



### **Common Misconceptions of Self-Direction**



Only for those with lots of natural support

Only a "Plan B" or when other services aren't successful

Only for "highfunctioning" individuals

### **Self-Direction Programs**



Most basic: Sharing preferences with an agency

#### **Employer Authority**

#### The participant:

- Recruits, hires, and manages workers
- Sets the schedule for the workers
- Provides training for the workers, in addition to any agency or state-specific requirements
- Disciplines and terminates workers

#### **Budget Authority**



#### The participant:

- Has an individual budget
- Sets the hourly wage for workers
- Determines the worker's training requirements beyond any state requirements
- Decides how much of the budget is used for each service
- Can purchase individual-directed goods and services

### **Self-Direction Program Components Summary**

#### **Person Self-Directing (Participant)**

Manages and directs services and supports, including being the employer

### Information & Assistance (I&A)

Provides guidance and resources on all aspects of self-direction, including support and encouragement



### Financial Management Services (FMS) Entity

Supporting the regulatory and financial responsibilities of the self-directing participant

### Recent Research

- Applied Self-Direction published two major reports on self-direction in 2023
  - The <u>2023 Self-Direction National Inventory</u> funded by the AARP Foundation, The Commonwealth Fund, the SCAN Foundation, and AARP as part of the AARP State Scorecard
  - □ Bridging the Gap: Insights Into Strengthening the Self-Directed Workforce Paper funded by Elevance Healthcare

# Background: Inventory

#### **Purpose of the Self-Direction National Inventory**

To provide an overview of all publicly funded self-directed LTSS nationwide

#### **History of the Inventory**

Previous Inventories were completed in 2011, 2013, 2016, & 2019

#### What is notable about 2023?

- The first Inventory conducted since the COVID pandemic emerged in 2020
- Coincided with a huge wave of new interest in self-direction at the participant and program level
- While the number of people self-directing has grown in every Inventory,
   there was a sharper rate of enrollment growth in 2023
- States were now implementing more new programs and program expansions than at any point in the previous decade

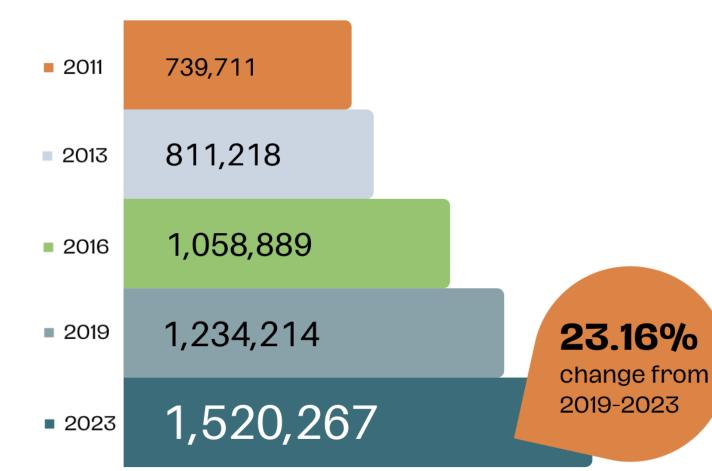
### Methods

- Program data were collected from October 2022 through February 2023
- Data collection process included the following steps:
  - 1. Comprehensive review of publicly available information via state Medicaid waiver applications, Medicaid state plan documentation, and state websites across all 50 states and DC.
  - 2. Conducted 65 interviews with state staff from 43 states and had correspondence with administrators in every state.
  - 3. In a few cases when enrollment data was not available from state administrators, program data was provided by FMS entities or we used enrollment estimates from Medicaid documentation
  - Enrollment findings were shared with ASD state and FMS members for final review

# Self-Direction Enrollment (1/2)



- 1,520,267 people selfdirecting nationwide
- By comparison, enrollment grew by 17% from 2016 to 2019



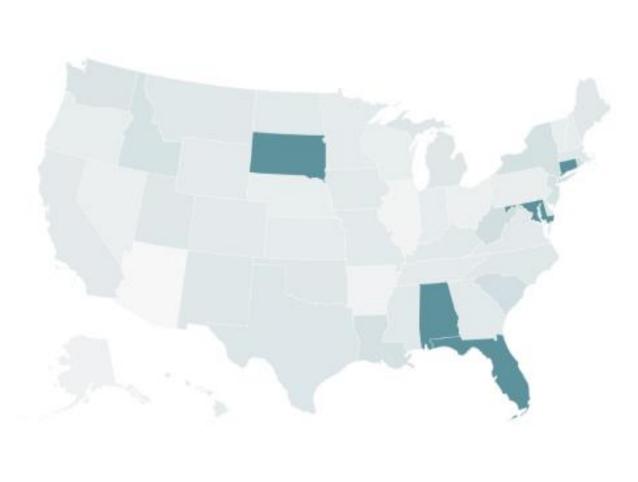
# Self-Direction Enrollment (2/2)

#### **State-by-state self-direction enrollment**

- Most states (44) reported an increase in SD enrollment
- A few states (7) reported a decrease
- California continues to account for a significant share (48%) of total national enrollment, but this percentage continues to trend downward since 2011

#### Notably, six states have more than doubled selfdirection enrollment since 2019

- Alabama
- Connecticut
- District of Columbia
- Florida
- Maryland
- South Dakota



### **Availability of Self-Direction by Population**

- Almost all states provide at least one Medicaid-funded self-direction offering for adults over age 65, adults with physical disabilities, and adults with intellectual and developmental disabilities.
  - Self-direction is less widely available for other populations (e.g., people with behavioral health needs; children who are medically fragile)
  - In general, though, states are signaling more interest in expanding selfdirected options to these populations

# Impact of the COVID Pandemic

The pandemic accelerated the expansion of self-direction nationwide

A majority of states created a temporary emergency option via Appendix K to allow legally responsible individuals, such as spouses and parents of minor children, to serve as paid caregivers, in addition to other options to expand family caregiving.

States reported that self-direction was critical in filling a void left by the widespread closure of day services across the country.

The pandemic galvanized federal investment in Medicaid, and particularly HCBS

Interviews with state administrators suggested more research is needed to examine:

How worsening workforce shortages have impacted reliance on self-direction and family caregiving

How self-direction can scale to support historically marginalized and underserved communities

Levels of unmet need among people who self-direct vs. people who use traditional services

Whether EVV and/or cumbersome enrollment processes have been driving factors in states reporting a decline

### **Self-Direction Workforce**

For the first time, AARP requested research on the self-direction workforce as part of the 2023 National Inventory

#### The report includes findings on:

- The impact of national workforce shortages on selfdirection from the state administrator perspective
- State efforts to recruit and support family caregivers to join the direct care workforce or pursue related fields
- Recommendations for further research and policy development
- Strategies states are using to address workforce shortages in self-direction

# Background: Bridging the Gap

#### **Purpose of the Bridging the Gap report**

 To provide clarity and understanding regarding the state of the selfdirection workforce from the perspective of key stakeholders

#### What is notable about 2023?

- Features feedback from a diverse cross-section of stakeholders on the state of the self-direction workforce
  - State, MCO, and FMS representatives
  - Self-direction participants, family members who support someone with self-direction, and paid workers
- Engagement from 691 participants, representatives and their workers
- Findings include stakeholder perspectives on self-direction, the benefits and challenges of the model, concrete advice for participant employers on recruitment and retention, and policy recommendations

### Methods

- Program data were collected from May through September 2023
- Data collection process included the following steps:
  - 1. Two virtual focus group style roundtable discussions
  - National survey of self-direction participants, representatives, and their workers



# Bridging the Gap: Policy Recommendations (1/2)



Bridging the Gap:
Insights into
Strengthening the
Self-Directed Workforce

October 2023

This initiative was sponsored by Elevance Health



- Lessen onboarding requirements and let participants decide what is needed
  - Background check requirements
  - Certification requirements
  - Training requirements
- Ensure workers don't incur costs associated with employment
- Streamline paperwork
- Allow participants to budget for hiring expenses
- Lessen hiring restrictions
  - Allow legally responsible individuals to be hired
  - Allow family members 16 and over to be hired

# Bridging the Gap: Policy Recommendations (2/2)

- Make budget authority a requirement
- Increase the availability of information and assistance
- Raise wages
- Allow bonuses for recruitment and retention
- Allow benefits to be offered
- Ensure workers in self-direction are treated equally to agency workers
- Remove caps on hours for workers for emergencies
- Improve FMS provider responsiveness
- Reconsider Electronic Visit Verification (EVV) requirement
- Hold listening sessions



Bridging the Gap:
Insights into
Strengthening the
Self-Directed Workforce

October 2023

This initiative was sponsored by Elevance Health





### Advancing Self-Direction in LTSS: Empowering Individuals and Mitigating the Direct Care Workforce Crisis

July 15, 2024

#### **About the AARP Public Policy Institute**

- ☐ The AARP Public Policy Institute (PPI) is the focal point of public policy research, analysis and development at AARP.
- "Think and do tank"- identify and help advance solutions to critical policy problems
- ■Within PPI, our LTSS Choices initiative seeks to spark and help spread innovation in LTSS and to support family caregivers.
- ☐ Key websites:

www.AARP.org/PPI

LTSSChoices.AARP.org (do not include www prefix)



#### **AARP PPI's Self-Direction Work**

- LTSS Scorecard Indicator
- ☐ Inventory of Self-Directed Programs
- □COVID-19 report (both with Applied Self-Direction)
- ☐ Family caregiving research and data
- More to come...



#### About this Series

This Spotlight is part of the ARPP Public Policy Ironitrati's LTSS Chaices introduce. This militative includes a series of reports, blogs, videos, podicasts, and virtual convenings that seeks to spark ideas for immediate, retermediate, and long-term apriors for transforming long-term services and supports (LTSS), like will explore a growing list of invocative models and evidence-based solutions—at both the rational and international levels—to achieve system-write LTSS retorm.

We reagains the importance of collaborating and partnering with others across the army of sectors, disciplines, and diverse populations to truly transform and modernize the ETSS system. We involve new ideas and look forward to apportunities for collaboration.

For all questions and inquiries, please contact Susan at LTSSChoices@oorp.org.

#### Introduction

As the COVID-19 pandemic reshapes long-term care in America, an increasing number of older Americans are relying on family members to provide the care they need, allowing them to live safely at home. While this shift offers an option for families, it also puts households under financial, emotional, time-related, and other types of strain. In essence, these family caregivers are often performing the tasks of paid professionals who work both in nursing facilities and through in-home visits.

Paying family members to provide care is a cost-effective option with unique advantages that help ensure a rapidly aging American population can receive the care needed to live at home.

#### Background

Family caregivers' value in terms of dollars has been well documented. The total economic value of unpaid family caregiving was estimated at approximately \$470 billion in of 2017, and this number will only increase as more Americans than ever are turning 65 and older.<sup>12</sup> And now, as the COVID-19

Hain Hartier, Poula Scoverageu, and Littler Hall Pract Sheet Aging to the United Street—Republican Releve Blanks, Population Reference Blanks, Washington, DC, July 11, 2019,

1 | AARP Public Policy Institute © 2021 ALL RIGHTS RESERVED | www.aarp.org/LTSSChoices





#### What do we know about family caregivers?

#### □ As of 2020:

48 million unpaid family caregivers (both relatives and nonrelatives) who provide on average 18 hours of care per week.

Most support an adult 50+

More than 6 in 10 are women, more than 6 in 10 balance work and caregiving

Family caregivers are more diverse by race/ethnicity compared to the general population.



#### **Economic Value of Family Caregiving**

□ In 2021, family caregivers provided \$600 billion worth of unpaid care to people they support.

AARP provides estimates for each state

- □ Exceeds total US (including out-of-pocket) spending on LTSS including post-acute care.
- □ Reinforces the need for robust supports including self-directed models that include family caregivers.
- □ Key webpage: <u>www.aarp.org/valuing</u>






# Self-Direction in the LTSS State Scorecard

# Our Fifth *Scorecard*! Published every 3 years since 2011!













#### LTSS State Scorecard Framework

#### **High-Performing LTSS System**

Five Dimensions of LTSS performance, constructed from individual indicators

Affordability and Access

Choice of Setting and Provider

Quality and Safety Support for Family Caregivers

Community Integration



#### The Self-Direction Enrollment Indicator

- ☐ Part of the Scorecard for several editions.
- □ Categorized as part of the Choice of Setting and Provider dimension.
- ☐ Measures enrollment indexed to population (enrollment per 1,000 adults with a self-care/ADL disability).
- □ Significant growth since the beginning (2009) and since the most recent Scorecard edition's data (2019).



#### The Self-Direction Enrollment Indicator

- □ Across the United States, indexed enrollment increased from 30 to 36 enrollees per 1,000 adults with a self-care/ADL disability.
- □ Top performing states: California (1), Minnesota (64), Wisconsin (62).
- Among indicators most correlated with better overall Scorecard performance.



#### Additional key Scorecard findings

- □ For the first time, more than half of Medicaid LTSS dollars for older adults and people with physical disabilities went to HCBS-including respite.
- Availability of services remains a concern, especially for settings like home-based care and adult day services.
- □Cost for services of all sorts increased across states and are largely unaffordable to most families.
- □States with more robust supports for family caregivers (including respite) were the states that performed best overall for system performance.





# Impact of Self-Direction on Older Adults and Family Caregivers

# **Upcoming Report Highlights Self-Direction's Success**

- ☐ Forthcoming PPI report will put further spotlight on the self-direction model.
- Looks beyond current and recent data and examines the existing literature.
- ☐ Identifies impact on consumers as well as family caregivers.





## **Impact on Consumers**



- □ Self-direction enhances control, self-determination, and goal achievement for consumers.
- ☐ It leads to higher satisfaction with services, better health outcomes, and reduced unmet care needs.
- ☐ Better outcomes and satisfaction compared to agency-based/non-self directed services.
- ☐ Age trends exist.



# **Impact on Family Caregivers**

- Well-being and met needs
- Likelihood to remain caregiving
- ☐ Training and preparation
- □Role as representatives of care recipient
- **COVID-19** implications







# Diffusion of **Innovation Across** LTSS and in Self-Direction

### **Diffusion of Innovation Across LTSS**

- ☐ Through five models of delivery that have shown scale, AARP PPI studied how to best diffuse innovation specifically in LTSS.
- ☐ Employed the Rogers Model:

Relative advantage

Compatibility

Complexity

**Trialability** 

Observability



This Spotlight is part of the AARP Public Policy Institute's LTSS Choices initiative. This initiative includes a series of reports, blogs, videos, padcasts, and virtual convenings that seeks to spark ideas for immediate. intermediate, and long-term options for transforming long-term services and supports (LTSS). We will explore a growing list of innovative models and evidence-based salutions—at both the national and international levels....to achieve system-wide LTSS reform.

We recognize the importance of collaborating and partnering with others ocross the array of sectors, disciplines, and diverse populations to truly transform and modernize the LTSS system. We invite new ideas and look forward to apportunities for callaboration.

For all questions and inquiries, please contact Susan at LTSSChoices@aarp.org

#### Introduction

Over the past few decades in the United States, much of the innovation in the long-term services and supports (LTSS) system has originated at the state or local levels, only to be elevated to the national level after much experience and testing of new concepts. Such evolution-and subsequent expansion-has involved federal government and foundation support, along with changes in federal Medicare, Medicaid, and housing policies.

Most innovations take a long time to diffuse or fail to do so.1 For example, in health care, the average time it takes for an evidencebased practice to make its way into general practice is 17 years, and half of all new practices never become widespread.2

However, five promising innovations currently in the LTSS system are becoming more commonplace. This paper discusses these innovative programs and the diffusion3 of innovation,4

- \* J. W. Dearing and J. G. Cox, "Diffusion of innovations Theory, Principles, and Practice," Health Affairs 37, no. 2 (2018): 183-90.
- 4 M. S. Bauer, L. Damschroder, H. Hagedorn, J. Smith, and A. M. Kilbourne, "An introduction to Implementation Science for the Non-specialist," BMC Psychology 3, no. 1 (2015): 1-12.
- According to Rosers (2003), diffusion occurs when an innovation that people perceive to be new is communicated among the members of a social system. E.M. Rogers, Diffusion of Innovations, 5th Edition (New York, NY: 5/mon and 5chuster, 2003)
- According to Rogers (2003), an innovation is "an idea, practice, or object that is perceived as new by an individual or other unit of adoption

1 | ARRP Public Policy Institute © 2022 ALL RIGHTS RESERVED | www.aarp.org/LTSSChoices



### **Diffusion of Innovation Across LTSS**

- ☐ Innovators trying to solve problems with their state and local LTSS systems
- ☐ Innovations that are compatible with the ethics and needs of the innovators
- □Local and state level experimentation that demonstrates the cost-effectiveness of the innovations
- ■All stakeholders considering equity as a key component across the scaling process.

https://ltsschoices.aarp.org/resources-and-





### **Diffusion of Innovation Across LTSS**

- □ Foundations and government policy makers working together to test and refine the innovations and providing technical assistance to reduce complexity, costs, and risks for potential adopters
- □Successful innovations, in terms of diffusion, that have backers who disseminate information about them
- □Policy makers who alter policy, increase funding, and provide technical assistance to help states and localities expand the innovations



# Thank you!

- www.aarp.org/ppi
- LTSSChoices.AARP.org

□ Email: bflinn@aarp.org





# Advancing Self-Direction in LTSS:

Empowering Individuals and Mitigating the Direct Care Workforce Crisis

July 16<sup>th</sup>, 2024 Kris Kubnick, MPA, CSW

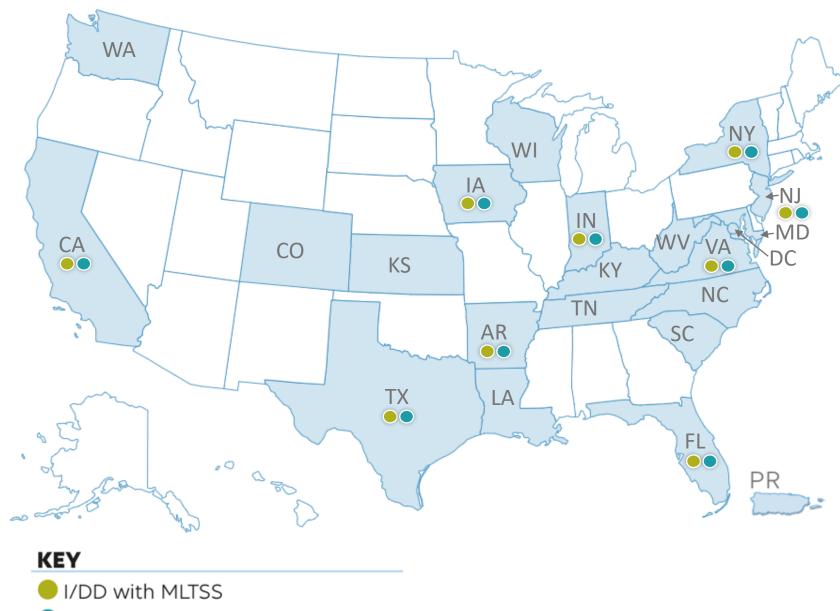
# Elevance Health's LTSS Footprint

We coordinate care for 477,000 individuals across 27 markets, for 11 of which we manage their long-term services and supports. With 63,000 members Self-Directing one or more services.

Those markets that have SD include:
Florida, New York, Virginia, Texas,
Tennessee, Iowa, Indiana, New Jersey,
and Kansas

Elevance supports more individuals in MLTSS programs than any other MCO in the country





ABD/SSI with MLTSS carve-in

## MCO Best Practices to Advance Self-Direction - Internal

#### **Education and Accountability for Care Coordination**

- Foundation of Person-Centered Planning processes
- Informed Choice
- Program knowledge

#### **Building Internal Resources**

- Systems focused development
- Subject Matter Expert roles
- National Center of Excellence with a team dedicated to advancing Self-Direction
- On the ground resources

**Support of Self-Direction Across Senior Leadership and Organizational Priorities** 





# MCO Best Practices to Advance Self-Direction: Caregiver Support

#### **Caregiver Support**

Building broad library of resources to be leveraged proactively and reactively

#### **Real-time Resources**


- Use of Caregiver assessments
- Rapid response to connect Caregivers to resources

#### **Ongoing Monitoring**

- At the member/caregiver level
- At the Market level
- Global level

#### **Workforce Development Strategy**

Building workforce strategy for SD aligned with Provider agency strategy





## MCO Best Practices to Advance Self-Direction: Fiscal Management Services

#### **FMS Partnership**

Actively building and maintaining strong partnerships with FMS providers

#### **Clear and Defined Expectations**

- Outline key roles and responsibilities
- Reciprocal accountability
- EVV
- Quality metrics

#### **Invest in Value**

- Incentive based contracts/SOW
- Models that manage the fiscal risks

#### **Ongoing Process Improvement**

- Transparency in outcomes/metrics
- Trust in relationships
- Partnership in changes





# **State Program Structures**

1	Full Budget Authority	Allows for greater flexibility for members.	Creates some additional complexities that need to have strong support through education, and MCO/FMS resources.
2	Expanded Services Options	Increases the types of services that can be self-directed.	Look to include Goods and Services as options.
3	Flexibility in Workforce	Open options for Family Caregivers and Legal Representatives to provide services.	Allow for changes to criteria for workers to provide supports, i.e. levels of criminal background checks, finger printing, etc.





# Panel Discussion





# Thank you!